









Fluid Transfer Specialists®

# **Oetiker®** Clamps

### Ear Type Clamps



- Oetiker ear type clamps "breathe" and adapt to the expansion and contraction of hose affected by thermodynamics or aging — no need to retighten
  - Clamps are lightweight and compact important when bulky screw-type clamps interfere with limited-space applications
    - Provides a tamper-proof seal without damage to the hose

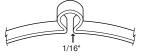


#### One Ear

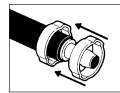
- Made of UNS S30400 (DIN 1.4301) stainless steel or SAE
- 1008/1010 (DIN 1.0338) zinc plated carbon steel
- Features a mechanical lock at the joint instead of a spot weld — prevents failure due to corrosion

#### **Installation Notes**

When installing OETIKER EAR TYPE CLAMPS, each ear must be crimped as recommended to obtain a proper seal. An incorrect installation may impair the connection. If a clamp ear can be closed all the way, the clamp size selected is probably too big, and the next smaller clamp should be used.



#### to Apply:



Position clamp on hose as shown.



Give each ear a firm squeeze with your Oetiker Standard Jaw Pincers.



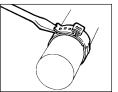
Where access to ear is difficult, use Oetiker Side Jaw or Narrow Jaw Pincers.



Grip outer edge of ear firmly and cut through with either pincers.



Cut ear by taking several small bites at its base with either pincers. Then grip ear firmly and twist off.



Stepless clamps may be easily removed by prying end up with a common screwdriver.

PART NO. STAINLESS STEEL	PART NO. ZINC PLATED	NOM. OD (IN.)	INCHES OPEN-CLOSED
582 0073	584 0072	3/8	.414350
	584 0086	7/16	.444381
582 0094	584 0093	15/32	.484409
582 0101	584 0100	1/2	.524449
582 0115	584 0114	35/64	.551469
582 0122	584 0121	9/16	.571496
582 0136	584 0135	5/8	.618532
582 0150	584 0149	11/16	.669594
582 0157	584 0156	23/32	.728618
582 0164	584 0163	3/4	.779669
582 0178	584 0177	13/16	.827717
582 0192	584 0191	7/8	.890780
582 0206	584 0205	15/16	.949839
582 0220	584 0219	1	1.008898
582 0234*	584 0233*	1-1/16	1.067945
582 0248*	584 0247*	1-1/8	1.126 - 1.004
582 0262*	584 0261*	1-3/16	1.185 - 1.063
582 0276*	584 0275*	1-1/4	1.244 - 1.122
582 0290*	584 0289*	1-5/16	1.303 - 1.181
582 0304*	584 0303*	1-3/8	1.362 - 1.240
582 0318*	584 0317*	1-7/16	1.421 - 1.299
582 0325*		1-15/32	1.480 - 1.358
582 0332*	584 0331*	1-1/2	1.500 - 1.378
582 0346*	584 0345*	1-9/16	1.559 - 1.437

Larger sizes are available - call for details.

#### Notes

One Ear Special clamps are available through special order. These clamps feature a one-piece design made from spirally welded tubing to provide a strong grip with smooth inner and outer band surfaces. The one-ear design allows for easy access. Call for details.

Because each application has its own set of variables, application pressures vary. Field testing should be performed to determine the actual maximum pressure for the application.

\*Limited stock availability; lead times and minimums may apply — call for details.

All Oetiker clamps sold in increments of 100 pieces.

**One Ear Stepless** 

# **Oetiker**<sup>®</sup> Clamps

#### Ear Type Clamps

 UNS S30400 (DIN 1.4301) stainless steel
 Patented design guarantees 360° seal preventing leaks on soft or thin walled hose or tubing
 One part design allows page

One-ear design allows easy accessibility

PART NO.	NOM. OD (IN.)	INCHES OPEN-CLOSED
582 5351	9/32	.275228
582 5365	5/16	.315268
582 5379	11/32	.343275
582 5393	3/8	.374307
582 5400	25/64	.394327
582 5407*	13/32	.413346
582 5435	15/32	.484385
582 5449	1/2	.524425
582 5463	17/32	.543445
582 5470	35/64	.551453
582 5477	9/16	.571472
582 5505	5/8	.618520
582 5533	11/16	.669571
582 5547	23/32	.728602
582 5561	3/4	.779654
582 5617	7/8	.890764
582 5645	15/16	.949823
582 5673	1	1.008882
582 5687	1-1/16	1.067941
582 5701	1-1/8	1.126 - 1.000
582 5743*	1-5/16	1.303 - 1.177
582 5771*	1-7/16	1.421 - 1.295



Two Ear

UNS S30400 (DIN 1.4301) stainless steel or SAE 1008/1010 (DIN 1.0338) zinc plated carbon steel
 One-piece design made from spirally welded tubing

PART NO. STAINLESS STEEL	PART NO. ZINC PLATED	NOM. OD (IN.)	INCHES OPEN-CLOSED
582 2670*	584 2669*	5/32	.161122
	584 2676*	11/64	.177138
582 2684	584 2683	3/16	.197118
582 2712	584 2711	1/4	.276197
582 2740	584 2739	5/16	.354276
582 2768	584 2767	3/8	.433319
582 2824	584 2823	1/2	.512433
582 2852	584 2851	9/16	.591492
582 2866	584 2865	19/32	.669551
582 2880	584 2879	5/8	.708591
582 2936	584 2935	3/4	.787638
582 2964	584 2963	13/16	.866713
582 2992	584 2991	7/8	.906752
582 3020	584 3019	15/16	.984831
582 3048	584 3047	1	1.063886
582 3062	584 3061	1-1/16	1.102945
582 3076	584 3075	1-1/8	1.220 - 1.035
582 3118	584 3117	1-5/16	1.339 - 1.154
582 3146	584 3145	1-7/16	1.457 - 1.260
582 3160	584 3159	1-1/2	1.575 - 1.378

\*Limited stock availability; lead times and minimums may apply — call for details.

All Oetiker clamps sold in increments of 100 pieces.

#### **PINCERS**

Use for proper crimping of clamps
 Durable steel construction

Two styles to select from




Standard Jaw Pincer PART NO. 980 0182

3/4" jaw width



Side Jaw Pincer PART NO. 980 0203



Dual-purpose design allows clamps to be applied or removed in confined areas with pincers held parallel to the hose. May also be used like Standard Jaw Pincers; 3/4" jaw width.

### Kwik Clamp™.

#### Nylon Double Bond Hose Clamps



- Made of durable, black nylon 6-6, a U.L. Recognized Component
   Will not rust or corrode
  - Easy to install and remove with hose in place; reusable
    - Handles temperatures from -40°F to 340°F\*\*
    - Handles most moderate non-hydraulic pressure applications
    - Patented double row of teeth ensures a strong bond that will not vibrate loose
    - RoHS compliant
    - Heat and light stabilized

#### Notes

KWIK CLAMPS are typically stored and shipped with a small amount of water. This helps to maintain physical properties and prevents the clamps from drying and/or cracking prior to use. Water does not harm the product.

\*\*Values listed are typical for the material used in manufacture, except where noted, and are meant only as a guide to aid in design. Field testing should be performed to find the actual values for your application. Clamps must be used in higher pressure applications; testing recommended.

	MIN.	MAX.	BAND	BAND
PART NO.	(IN.)	(IN.)	WIDTH	THICKNESS
570 0072	.220	.256	(IN.) .17	(IN.) .055
570 0149	.256	.250	.17	.063
570 0149	.256	.362		.063
			.18	
570 0303	.362	.406	.18	.067
570 0380	.402	.465	.23	.067
570 0457	.472	.543	.26	.067
570 0534	.516	.594	.28	.079
570 0611	.591	.673	.28	.079
570 0688	.670	.752	.27	.083
570 0765	.713	.811	.28	.083
570 0842	.799	.906	.25	.083
570 0919	.874	.980	.28	.079
570 0996	.965	1.087	.28	.083
570 1073	1.043	1.161	.29	.087
570 1150	1.134	1.268	.35	.079
570 1227	1.260	1.370	.36	.087
570 1304	1.350	1.492	.35	.083
570 1381*	1.496	1.614	.36	.083
570 1458	1.580	1.740	.35	.087
570 1535	1.701	1.819	.35	.087
570 1612*	1.811	1.988	.35	.083
570 1689	1.909	2.118	.35	.083
570 1766*	2.087	2.224	.35	.083
570 1843*	2.165	2.382	.37	.091
570 1997*	2.591	2.823	.36	.102
570 2074*	2.756	2.969	.36	.102
570 2151*	2.941	3.169	.36	.102
570 2228*	3.142	3.346	.35	.114
570 2305*	3.350	3.567	.35	.102
570 2382*	3.846	4.020	.34	.102
570 2459*	4.146	4.402	.35	.102
0.0 = 100			.50	

\*Limited stock availability; lead times and minimums may apply — call for details.

All part numbers up to and including 570 1304 sold in bags of 100 pieces. All others sold in bags of 50 pieces.

# Pinch Clamps

**Plastic Pinch Clamps** 



- Autoclavable
  - One piece construction for easy operation; no sharp edges to damage tubing
    - FDA compliant
    - Free of animal derived ingredients, BPA and conflict minerals
    - Accurate flow rate\*
    - Gamma stable†
    - California Prop 65 compliant
    - REACH and RoHS compliant





502 2521



502 2556 & 502 2591

#### Notes

\*Applies to 502 2556 and 502 2591 only. 502 2521 does not offer an adjustable flow rate; open or closed only.

+Applies to 502 2521 and 502 2591 only. Discoloration may occur from exposure.

PART NO. POLYPROPYLENE	PART NO. POLYESTER	TUBING OD (IN.)	
502 2521		Fits up to 1/4	
502 2556		Fits up to 1/2	
	502 2591	Fits up to 3/4	
		-	

### Request a Fittings & Clamps catalog

Inside you'll find details on all of NewAge Industries' barbed fittings and clamps. Catalogs for PVC, polyurethane, silicone, fluoropolymer, rubber, and semi-rigid tubing and hose are available, as well as pushto-connect fittings and custom products. Contact your NewAge Industries' sales representative or local distributor to request a copy of the catalog you need, or visit **www.newageindustries.com**.



 Kwik Clamp, NewAge, "Fluid Transfer Specialists," and The 'N' Logo are trademarks of NewAge® Industries, Inc. • Oetiker reg. TM Oetiker, Inc. • Ideal and Tridon reg. TMs Ideal Clamp Products, Inc.

 WARPANTY: NewAge Industries products are warranted to be free from delects in material and workmanship. Any product found to carry such delects will be replaced without charge. This warranty is limited only to the replacement of NewAge Industries' products, item for item, which after examination by NewAge Industries are demend effective. NewAge Industries products, item for item, which after examination by NewAge Industries are demend of the replacement of NewAge Industries' products, item for item, which after examination by NewAge Industries are demend effective. NewAge Industries products, inc.

 WOTICE: NewAge Industries, Inc. has been a privately owned corporation ince 1954. Neither the corporation nor its principals are affiliated, in any way, with any other group or entity either representing themselves as or being referred to by the term. New-Age.

 © NewAge Industries, Inc. 2024
 Specifications are subject to change without notice.
 9/3/24

#### **DISTRIBUTOR PARTNER**



145 James Way Southampton, PA 18966 www.newageindustries.com 800-50-NEWAGE (800-506-3924) 215-526-2300 Fax: 800-837-1856 215-526-2190 info@newageindustries.com